20

10

0

-10

-20

Jul/Aug/Sep

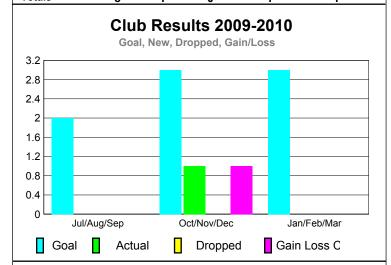
Current Year

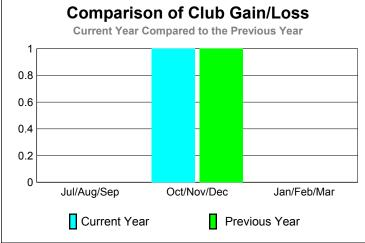


GMT: NORBERT BATIONO Location: CONGO, DEM REP OF THE GMT CA: 6


	<u>Club</u> Results 2009-2010				<u>Clubs</u> 2008-2009
Month	New Club <u>Goal</u>	Actual New <u>Clubs</u>	Actual Dropped <u>Clubs</u>	Gain/ Loss of <u>Clubs</u>	Gain/ Loss of <u>Clubs</u>
Jul/Aug/Sep	2	0	0	0	0
Oct/Nov/Dec	3	1	0	1	1
Jan/Feb/Mar	3	0	0	0	0
Totals	8	1	0	1	1

CLUBS

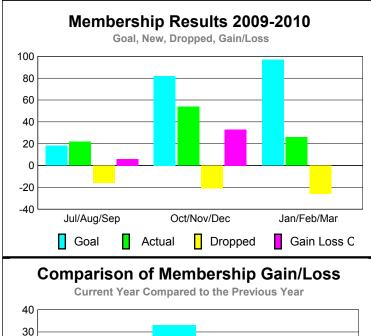




YTD Status Quo Clubs 2009-2010



		MEM	BERSH	<u>IIP </u>	
	<u>Membership</u> Results				<u>Membership</u>
	2009-2010				2008-2009
	Net	Actual	Actual	Gain/	Gain/
Month	Memb	New	Dropped	Loss of	Loss of
Month	<u>Goal</u>	<u>Memb</u>	<u>Memb</u>	<u>Memb</u>	<u>Memb</u>
Jul/Aug/Sep	18	22	-16	6	-14
Oct/Nov/Dec	82	54	-21	33	14
Jan/Feb/Mar	97	26	-26	0	9
Totals	197	102	-63	39	9

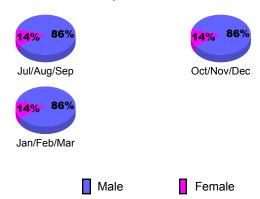


Gender Comparison 2009-2010

Oct/Nov/Dec

Jan/Feb/Mar

Previous Year



-4

-6

Jul/Aug/Sep

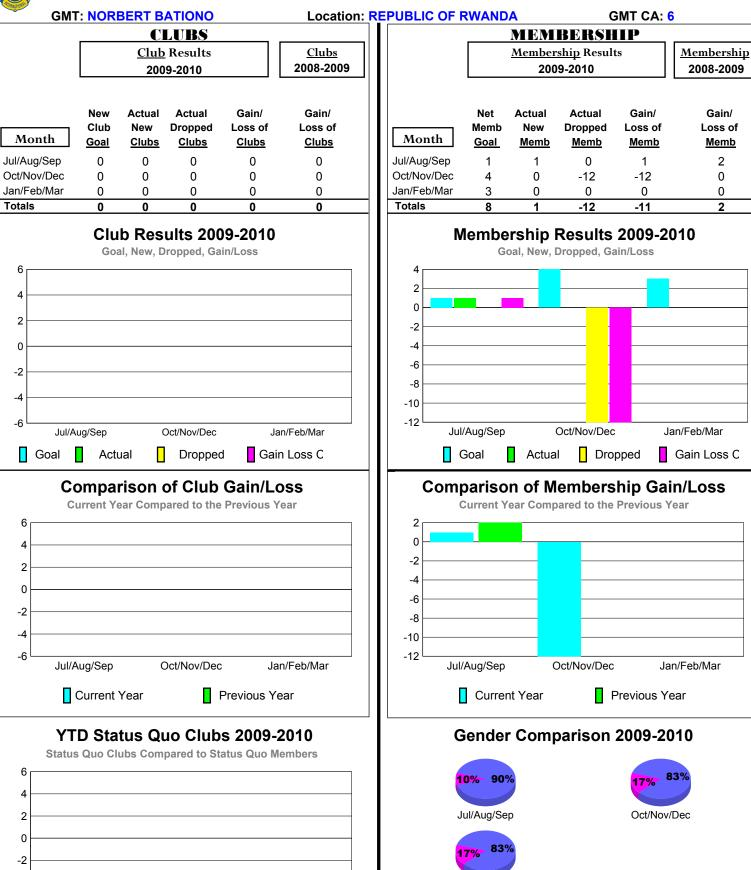
Status Quo Clubs

Oct/Nov/Dec

Jan/Feb/Mar

Total Status Quo Members

2009-2010 GMT Quarterly Report for District (or Undistricted) District 409 REPUBLIC



Jan/Feb/Mar

Male

Female

2009-2010 GMT Quarterly Report for District (or Undistricted) District 409 REPUBLIC




GMT: NORBERT BATIONO Location: REPUBLIC OF BURUNDI GMT CA: 6

Clubs

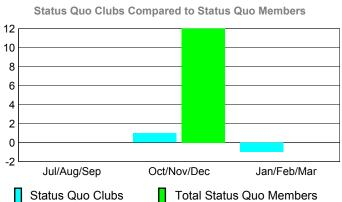
	2009-2010				2008-2009
	New	Actual	Actual	Gain/	Gain/
Month	Club <u>Goal</u>	New Clubs	Dropped Clubs	Loss of Clubs	Loss of Clubs
Jul/Aug/Sep					0
	0	0	0	0	U
Oct/Nov/Dec	0	0	0	0	0
Jan/Feb/Mar	0	0	0	0	0
Totals	0	0	0	0	0

CLUBS Club Results

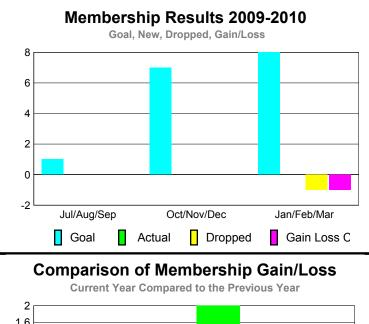
Club Results 2009-2010 Goal, New, Dropped, Gain/Loss 6 4 2 0 -2 -4 -6 Jul/Aug/Sep Oct/Nov/Dec Jan/Feb/Mar Goal Actual Dropped Gain Loss C

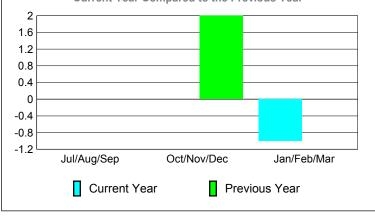


YTD Status Quo Clubs 2009-2010



MEMBERSHIP					
		Member	<u>Membership</u>		
	2009-2010				2008-2009
Month	Net Memb <u>Goal</u>	Actual New <u>Memb</u>	Actual Dropped <u>Memb</u>	Gain/ Loss of <u>Memb</u>	Gain/ Loss of <u>Memb</u>
Jul/Aug/Sep	1	0	0	0	0
Oct/Nov/Dec	7	0	0	0	2
Jan/Feb/Mar	8	0	-1	-1	0
Totals	16	0	-1	-1	2





Gender Comparison 2009-2010

